

1.0 OcNOS Data Center

1.1 OcNOS Data Center Key Features

Following are key features of the OcNOS Data Center:

- Comprehensive L2 switching and L3 routing
- EVPN-VxLAN with Multihoming, IRB and E-Tree features
- Advanced QoS with PFC for RoCEv2 and Data Center Bridging
- IP multicast
- SNMP, Netconf, OpenConfig Yang data mode
- ZTP
- sFlow and streaming telemetry

KEY BENEFITS:

- Deployment proven disaggregated networking solutions
- Open standards-based product, interoperable with existing deployments
- Small footprint resulting from an optimized design
- Scalable NOS with Terabits switching bandwidth support
- Simple, all-inclusive licensing scheme available in two packages per platform for out-of-band device management network, data center CLOS and overlay networking, and advanced streaming telemetry support

1.2 Data Center Use Cases

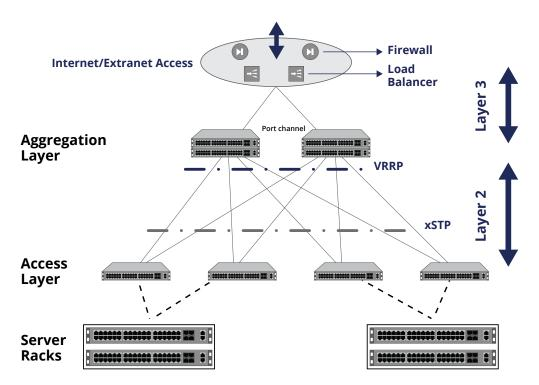
Following lists use cases for OcNOS Data Center:

- DC-CLOS
- Multi-tenant DC (Underlay + Overlay)
- **BGP Peering Router**
- **Data Center Interconnect**
- Data center devices Out-Of-Band Management

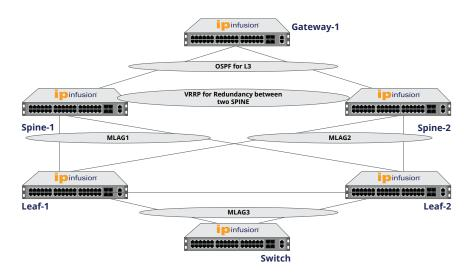
The following lists a few deployment options.

1.2.1 DATA CENTER LAYER 2 AND LAYER 3

Hybrid of Layer 2 / Layer 3 can be used to limit the size of failure domain and scale up the datacenter. Layer 3 routing can be used in Tier 1 (core) and Layer 2 in Tier 3 (access). Tier 2 can be based on either Layer 2 or Layer 3. A hybrid model has the advantage of seamless Virtual Machine mobility and requires less IP subnets for the data center.







Typical Network Topology

The major features of this solution are:

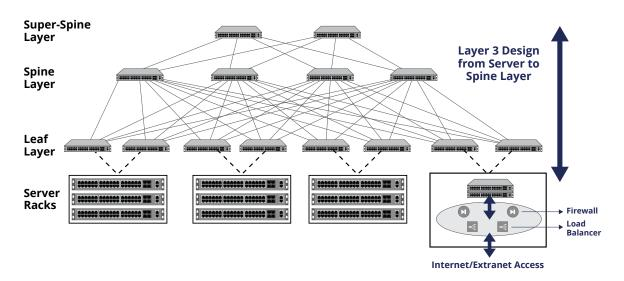
- Leaf switches are configured with MLAG for redundancy and increased bandwidth.
- Spine routers distribute traffic within the sites and uses VRRP for redundancy.

1.2.2 CLOS TOPOLOGY - L3 EBGP

This design is based on a full L3 BGP (eBGP) CLOS fabric to provide a resilient and horizontally scalable network design. BGP is used for its simplicity to configure and troubleshoot a large uniform topology such as CLOS, and high vendor interoperability.

Typical network topology:

- Fully routed design from TOR. A L3 only design simplifies the network design and the network operations.
- Redundant server connection to the TOR switch.
- Build a large scale data center using uniform nodes.

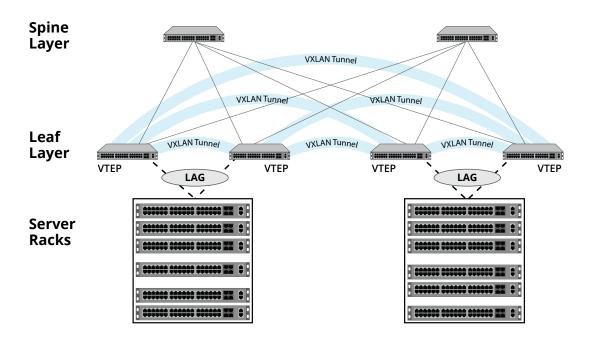


Leaf Spine Architecture with Core service layer in a Leaf Service Block



1.2.3 EVPN-VXLAN OVERLAY WITH A L3 CLOS DESIGN

EVPN VXLAN runs on a Layer 3 routed network. Thus, when deploying EVPN VXLAN on a data center, first the core data center has to be Layer 3 in design. eBGP is used in the CLOS. The main advantage of eBGP lies in its ability to scale for large scale designs, easy compatibility and cross vendor availability. Besides when used with EVPN, it reuses BGP with only a separate address family thus keeping the protocol complexity to minimal.



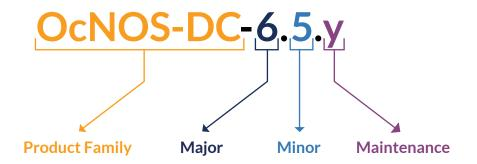
- Fully routed design from TOR A L3 only design simplifies the network design and simplifies the operation.
- Build a large scale data center using uniform nodes horizontal scaling vs scale up.
- EVPN multihoming ensures redundancy and optimal utilization.

Following EVPN Features are supported:

- Route-types 1 to 5.
- VLAN-based, VLAN-bundle and VLAN-aware-bundle services.
- Auto-RT for L2 VPN's.
- Standard based all-active multihoming.
- Layer 2 ARP/ND learning enables flood control in overlay.
- Layer 3, both interface-full (IRB) and interface-less models.
- Symmetric and Asymmetric IRB.
- Port+VLAN based access-port mapping.
- E-Tree Scenario-1



2.0 IP Infusion Product Release Version



Product Name: Refers to IP Infusion Product Family.

Major Version: A major release consists of major new features and/or large architectural changes.

Minor Version: A minor release includes some feature enhancement, functions and bug fixes.

Maintenance: Improvements and fixes to existing features enhancing stability of the product.

3.0 Features on OcNOS Data Center Release

The table below lists the features in OcNOS-DC. Note, the following mentioned features are only indicative and the detailed feature list may vary. Please refer to Feature Matrix for a complete feature list on supported ODM platforms.

3.1 Data Center Software Features

SOFTWARE FEATURE	SPECIFICATION	
Layer 2 Switching	 VLAN Spanning Tree Protocol (STP) Multiple Spanning Tree Protocol (MSTP) Rapid Spanning Tree (RSTP) Link Layer Discovery Protocol (LLDPv2) Link Aggregation Multi-Chassis Link Aggregation (MLAG) MLAG with RSTP Protected port on MLAG with RSTP MLAG + Provider Bridging (PB) with RSTP MLAG + VRRPv4 with RSTP MLAG + VRRPv6 with RSTP Provider Bridging Data Center Bridging (DCB) Static MAC address assignment Bridge Protocol Data Unit (BPDU) Protect Root Guard MAC learning disable Port-based authentication with RADIUS server Port Security Unidirectional Link Detection (UDLD) 	



SOFTWARE FEATURE	SPECIFICATION			
Layer 3 Routing	 Ethernet ARP Transmission of IP datagrams over Ethernet Congestion control in IP/TCP networks IP Broadcast IP Broadcast in the presence of subnets IP subnetting Classless Inter-Domain Routing (CIDR) Requirements for IP version 4 routers Route redistribution across RIP, OSPF and BGP VLAN routing Inter Virtual Routing and Forwarding (VRF) route leaking Static inter VRF route leaking for IPv6 (between default and non-default instances) Multiple loopback interfaces in same VRF Static route tracking using object tracking (IP SLA) Route advertisement for IPv6 URPF BGP RIP OSPF ISIS BFD VRRPv3 			
Virtual Extensible LAN (VxLAN)	 Layer 2 EVPN for VXLAN Layer 2 EVPN auto RT for VxLAN Layer 2 EVPN multihoming for VXLAN VxLAN EVPN with BGP unnumbered VXLAN-EVPN L2CP on EVPN Access VxLAN QoS VxLAN IRB VxLAN-IRB QoS VXLAN IRB - Inter-VRF route leaking Selectively enabling multiple IP addresses on IRB interface for anycast-gateway DHCP Relay for VXLAN IRB Static VXLAN VXLAN Trunk as access port VXLAN - Overlay Equal-Cost Multipath (ECMP) EVPN ETREE with VxLAN transport 			
Multicast Features	 Protocol Independent Multicast – Sparse Mode (PIM-SM) for IPv4 and IPv6 Protocol Independent Multicast – Dense Mode (PIM-DM) for IPv4 PIM - Source Specific Multicast for IPv4 and IPv6 MLD v1 and MLD v2 PIM ECMP IPv4 Internet Group Management Protocol (IGMP), Version 2 Internet Group Management Protocol (IGMP), Version 3 			
Quality of Service (QoS)	 DiffServ field in IPv4/IPv6 headers Assign matching traffic flow to a specific queue 1/2/3 level queuing hierarchy L2 and L3 QoS Shaping per queue, per port Multiple hardware queues per port WFQ/SP scheduling per queue WRED 			



SOFTWARE FEATURE	SPECIFICATION		
Quality of Service (QoS) (cont'd)	 802.1p remarking Classification based on interface, ACL, DSCP, IP precedence, 802.1p, and VLAN Trust IEEE 802.1p/DSCP Police rate (SRTCM/TRTCM) Minimum and maximum bandwidth per queue Service queuing (mapping services to specific VLANs and shaping each VLAN based traffic) IP SLA (ICMP Echo) ToS based queue distribution over Layer 2 Interface QoS with PFC for RoCEv2 		
Management	Role based CLI management and access CLI access via console, telnet and SSH Authentication using TACAS+/RADIUS Client Extended ping and traceroute SNMP v1, v2, and v3 DHCP client DHCP Relay DHCP Option 82 (IPv4) NTP client NTP server Syslog File Upload/Download using FTP/TFTP/SFTP/SCP Management VRF Ansible Upgrade mechanism from ONIE prompt using ONIE NOS install and from OcNOS shell using sys-update Zero Touch Provisioning (ZTP) (with IPv4) Zero Touch Provisioning (ZTP) (with IPv6) ACL support over Management, VTY and Loopback sFlow Debounce Timer DHCPV6 prefix delegation DNS Relay (v4 and v6) Storing multiple images on platform Fault Management System DHCP Relay across VRFs Infrastructure for pluggable OLT modules DHCP Server (IPv4 and IPv6) Network Configuration Protocol (NETCONF) - YANG 1.0 data modelling language - YANG 1.1 data modelling language - IP Infusion data models - OpenConfig data models - OpenConfig data models - NETCONF protocol over Secure Shell (SSH) - NETCONF protocol over Secure Shell (SSH) - NETCONF protocol over Secure Shell (SSH) - NETCONF access control model - Multiple simultaneous config sessions for CLI - Transaction based CLI - Netconf Call Home Streaming Telemetry dial-in and dial-out - Configurable Password Policy - Event Manager		



SOFTWARE FEATURE	SPECIFICATION		
Security	 Secure interface login and password Storm control Flow control DHCP Snooping IP Source Guard Dynamic ARP inspection Access Control Lists (ACLs) based on IP/Port/IP-ProtocolType/MAC/Ethertype TCP Flags, Protocol type, IP fragment flags, DSCP, CoS, IP Precedence, VLAN Rule prioritization and re-sequence On-fly modification Timed ACL 		
Hardware Monitoring Features	 Switched Port Analyzer (SPAN) Remote Switched Port Analyzer (RSPAN) Load balancing PHY/MAC level interface loopback TCAM space monitoring Chassis monitoring Temperature monitor Fan control CPU load monitoring Board information (EEPROM) Fan and PSU FRU information Digital Diagnostics Monitoring (DDM) Temperature monitoring Power monitoring (power, current, voltage) 		

3.2 OcNOS Data Center Software SKUs

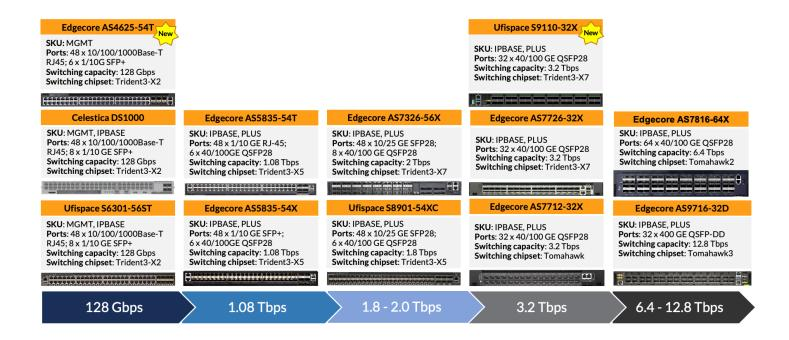
SKU NAME	DESCRIPTION
OCNOS-DC-MGMT	Open Compute Network Operating System Data Center MGMT image with Layer 2 switching and Layer 3 routing (via OSPF, IS-IS, and BGP) support, with perpetual use license (1 license).
OCNOS-DC-IPBASE	Open Compute Network Operating System Data Center IPBASE image with Layer 2 switching, Layer 3 routing (via OSPF, IS-IS, and BGP), and EVPN-VxLAN support, with perpetual use license (1 license).
OCNOS-DC-PLUS	Open Compute Network Operating System Data Center PLUS image with Layer 2 switching, Layer 3 routing (via OSPF, IS-IS, and BGP), EVPN-VxLAN, and streaming telemetry support, with perpetual use license (1 license).



4.0 Solution Ordering Guide

4.1 OcNOS Data Center Supported Hardware Platforms

The following hardware platforms are supported.



4.2 Platforms Supported per SKU Solution Ordering Guide

S. NO.	VENDOR PLATFORM	CHIPSET	SPEED/INTERFACE	CPU	OCNOS-DC SKU
1	UfiSpace S6301-56ST	Trident III BCM56277	48 x 1 GbE RJ45, 8 x 10 GbE SFP+	Intel Atom	OCNOS-DC-MGMT, OCNOS-DC-IPBASE
2	Celestica DS1000	Trident III BCM56277	48 x 1 GbE RJ45, 8 x 10 GbE SFP+	Intel Atom	OCNOS-DC-MGMT, OCNOS-DC-IPBASE
3	Edgecore AS4625-54T	Trident III BCM56277	48 x 1GbE RJ45, 6 x 10GbE SFP+	Intel Atom	OCNOS-DC-MGMT
4	Edgecore AS5835-54T	Trident III BCM56771_A0	48 x 1/10 GbE RJ45, 6 x 40/100 GbE. 2 x 40/100GbE ports are splittable into 4 x 10/25GbE	Intel Atom	OCNOS-DC-IPBASE, OCNOS-DC-PLUS
5	Edgecore AS5835-54X	Maverick 2 BCM56771	48 x 1/10 GbE SFP+, 6 x 40/100 GbE. 2 x 40/100 GbE ports are splittable into 4 x 10/25 GbE	Intel Atom	OCNOS-DC-IPBASE, OCNOS-DC-PLUS
6	UfiSpace S8901-54XC	Trident III BCM56770	48 x 1/10/25 GbE, 6 x 40/100GbE. Each 40/100 GbE port is splittable into 4 x 10/25 GbE	Intel Atom	OCNOS-DC-IPBASE, OCNOS-DC-PLUS
7	Edgecore AS7326-56x	Trident III BCM56873	48 x 1/10/25GbE, 8 x 40/100GbE. Each 100 GbE port is splittable into 4 x 10/25 GbE	Intel Xeon D-1518	OCNOS-DC-IPBASE, OCNOS-DC-PLUS



8	UfiSpace S9110-32X	Trident III BCM56870	32x 40/100 GbE. Each 40/100 GbE port is splittable into 4 x 10/25 GbE or 2 x 50 GbE	Intel Atom	OCNOS-DC-IPBASE, OCNOS-DC-PLUS
9	Edgecore AS7712-32X	Tomahawk BCM56960	32 x 40/100 GbE. Each 40/100 GbE port is splittable into 4 x 10/25 GbE or 2 x 50 GbE	Intel Atom	OCNOS-DC-IPBASE, OCNOS-DC-PLUS
10	Edgecore AS7726-32X	Trident III BCM56870	32 x 40/100 GbE. Each 40/100 GbE port is splittable into 4 x 10/25 GbE or 2 x 50 GbE	Intel Xeon D-1518	OCNOS-DC-IPBASE, OCNOS-DC-PLUS
11	Edgecore AS7816-64x	Tomahawk II BCM56970	64 x 40/100 GbE. Each 40/100 GbE port is splittable into 4 x 10/25 GbE or 2 x 50 GbE	Intel Xeon D-1518	OCNOS-DC-IPBASE, OCNOS-DC-PLUS
12	Edgecore AS9716-32D	Tomahawk III BCM56980	32 x 100/400 GbE. Each 100/400 GbE port is splittable into 4 x 100GbE or 4 x 25 GbE	Intel Xeon D-1518	OCNOS-DC-IPBASE, OCNOS-DC-PLUS

4.3 Maintenance & Support

SKU	MAINTENANCE & SUPPORT		
OCNOS-MS-1Y	1 Year Maintenance & Support with Upgrades – Includes Technical support resources, software updates & upgrades, email and phone support, access to Support web site including case management system. Access to technical support team 24 x 7 for Severity 1 issues, normal business hours for all other issues. "Upgrade" means a version change for the licensed software with substantial improvements, enhancements and bug fixes.		
OCNOS-MS-3Y	3 Year Maintenance & Support with Upgrades – Includes Technical support resources, software updates & upgrades, email and phone support, access to Support web site including case management system. Access to technical support team 24 x 7 for Severity 1 issues, normal business hours for all other issues. "Upgrade" means a version change for the licensed software with substantial improvements, enhancements and bug fixes.		
OCNOS-MS-5Y	5 Year Maintenance & Support with Upgrades – Includes Technical support resources, software updates & upgrades, email and phone support, access to Support web site including case management system. Access to technical support team 24 x 7 for Severity 1 issues, normal business hours for all other issues. "Upgrade" means a version change for the licensed software with substantial improvements, enhancements and bug fixes.		
OCNOS-MS-1Y-Premium	1 Year Maintenance & Support with Upgrades – Includes Technical support resources, software updates & upgrades, email and phone support, access to Support web site including case management system. Access to technical support team 24 x 7 for all issues. "Upgrade" means a version change for the licensed software with substantial improvements, enhancements and bug fixes.		
OCNOS-MS-3Y-Premium	3 Year Maintenance & Support with Upgrades – Includes Technical support resources, software updates & upgrades, email and phone support, access to Support web site including case management system. Access to technical support team 24 x 7 for all issues. "Upgrade" means a version change for the licensed software with substantial improvements, enhancements and bug fixes.		
OCNOS-MS-5Y-Premium	3 Year Maintenance & Support with Upgrades – Includes Technical support resources, software updates & upgrades, email and phone support, access to Support web site including case management system. Access to technical support team 24 x 7 for all issues. "Upgrade" means a version change for the licensed software with substantial improvements, enhancements and bug fixes.		



5.0 Relevant Links

Additional information about the following documents is available on the IP Infusion website (https://www.ipinfusion.com/products/ocnos/)

- Feature Matrix
- Hardware Compatibility List
- Supported Optical Transceivers & Cables
- NETCONF Support

For More Information

Contact us today to learn more about the OcNOS Data Center.

Phone: +1-877-699-3267 | Email: sales@ipinfusion.com

ABOUT IP INFUSION

IP Infusion is a leading provider of open network software and solutions for carriers, service providers and data center operators. Our solutions enable network operators to disaggregate their networks to accelerate innovation, streamline operations, and reduce Total Cost of Ownership (TCO). Network OEMs may also disaggregate network devices to expedite time to market, offer comprehensive services, and achieve carrier grade robustness. IP Infusion network software platforms have a proven track record in carrier-grade open networking with over 500 customers and over 10,000 deployments. IP Infusion is headquartered in Santa Clara, Calif., and is a wholly owned and independently operated subsidiary of ACCESS CO., LTD. Additional information can be found at https://www.ipinfusion.com

© 2024 IP Infusion, Inc. All rights reserved. IP Infusion is a registered trademark and the ipinfusion logo and OcNOS are trademarks of IP Infusion, Inc. All other trademarks and logos are the property of their respective owners. IP Infusion assumes no responsibility for any inaccuracies in this document. IP Infusion reserves the right to change, modify, transfer, or otherwise revise this publication without notice.